

RatingsDirect[®]

Sveriges Angfartygs Assurans Forening (The Swedish Club)

Primary Credit Analyst:

Simon Virmaux, CFA, Paris + (33) 1-4075-2519; simon.virmaux@spglobal.com

Secondary Contacts:

Mark D Nicholson, London + 44 20 7176 7991; mark.nicholson@spglobal.com Andreas Lundgren Harell, Stockholm + 46 8 440 5921; andreas.lundgren.harell@spglobal.com

Table Of Contents

Credit Highlights

Outlook

Key Assumptions

Business Risk Profile

Financial Risk Profile

Other Key Credit Considerations

Related Criteria

Related Research

Appendix

Sveriges Angfartygs Assurans Forening (The Swedish Club)

Anchor	а-	+ Modifi	iers	0	=	SACP	a- +		
Business Risk Competitive	Satisfactory	Govern	iance	Neutral		Support	0		
position	Satisfactory								A-/Stable/
IICRA	Intermediate							7 =	11 / 500,010
Financial Risk	Strong	Liquidit	ty	Exceptional		Group support	0		
Capital and earnings	Very strong							-	
Risk exposure	Moderately high	Compa ratings		0		Government support	0		
Funding structure	Neutral	analysis	S			aapport			Financial strength rating

IICRA--Insurance Industry And Country Risk Assessment.

SACP--Stand-alone credit profile.

Credit Highlights

Overview						
Strengths	Risks					
Excellent level of capital, enabling The Swedish Club (TSC) to withstand extreme stress.	Although TSC is more diversified than other property and indemnity (P&I) clubs, its business is nearly all related to marine cover.					
Strong risk-control framework.	Small absolute size.					

We expect TSC's level of capital to remain a solid credit strength. Despite challenging underwriting conditions and COVID-19-related investment market volatility, we expect the club will maintain its excellent capital adequacy over 2020-2022. In our view, the club has a sufficient cushion to absorb our estimation of losses for 2020. The club benefits from strong risk controls and underwriting discipline. In case of need, it can call on members for more capital, but we do not expect this over the next two years. These three elements constitute our rationale for the strong financial risk profile, but also influence the overall rating, since they lead us to select the higher 'a-' anchor. We view the small absolute size of TSC's capital of as a limiting factor to a stronger financial risk profile, as per our criteria.

In our view, TSC will leverage its strengths to mitigate the adverse operating environment and will likely continue to post favorable underwriting results compared with most of its peers. Even though we expect the club to post losses in 2020 due to unprofitable underwriting results that have not been sufficiently compensated by financial results, TSC compares well with its peers. We note that a meaningful part of 2020's underwriting losses will come from claims pooled by other clubs of the International Group of P&I clubs (IGP&I). In 2020, the club continued developing services by deploying its Trade Enabling Loss Prevention program to assist its members in avoiding hazards in identified locations. The club has managed to deliver robust underwriting performance in recent years with seven-year average combined ratios (loss and expense) of 98%. However, for 2020, we expect TSC to record a weaker combined ratio of 115%. We expect hardening market conditions will support reversion to breakeven in 2021 and 2022. The club has

announced a 5% general increase for 2021 for P&I and a 10% general increase for freight, demurrage, and defense (FD&D).

Outlook: Stable

The stable outlook reflects our view that over the next two years the club will:

- Maintain its current level of excellent capital adequacy according to our risk-based capital model;
- · Improve its underwriting performance in line with our expectations; and
- · Keep its risk profile largely unchanged.

Downside scenario

We could lower the ratings over the next two years if:

- · Underwriting or investment losses, or a change in risk profile, caused a material reduction in the level of excess of capital held, putting excellent capital adequacy at risk; or
- Underwriting performance did not improve in line with our expectations and/or compares unfavorably with other P&I clubs.

Upside scenario

We do not see any upside to the ratings within the next two years due to TSC's limited scale and diversity compared with higher-rated peers.

Key Assumptions

- In 2020, we estimate GDP fell by 1% in the U.S., 7.2% in the eurozone, and 11% in the U.K.
- An uptick in marine rates in 2021-2022.
- No significant changes to the IGP&I pool structure or pool-sharing methodology.
- Loose central bank monetary policy, which will keep interest rates low if not negative.

Sveriges Angfartygs Assurans Forening (The Swedish Club)Key Metrics								
	2021f	2020e	2019	2018	2017	2016		
S&P Global Ratings capital adequacy	Excellent	Excellent	Excellent	Excellent	Excellent	Excellent		
Gross premium written (mil. \$)	~195	~185	165.3	143.3	151.0	163.2		
Net income (mil. \$)	5-10	(10)-(12)	18.5	(8.3)	19.9	11.0		
Return on free reserves(%)	2-3	(5.0)	8.7	(4.0)	9.8	5.9		
Net combined ratio (%)	~105	~115	106.4	99.3	104.6	98.4		
Net investment yield including investment gains/(losses) (%)	~2.5	(2)-(4)	8.6	(1.5)	7.1	2.5		

Sveriges Angfartygs Assurans Forening (The Swedish Club)Key Metrics (cont.)								
	2021f	2020e	2019	2018	2017	2016		
Free reserves (mil. \$)	~230	~225	228.4	203.8	213.5	194.9		

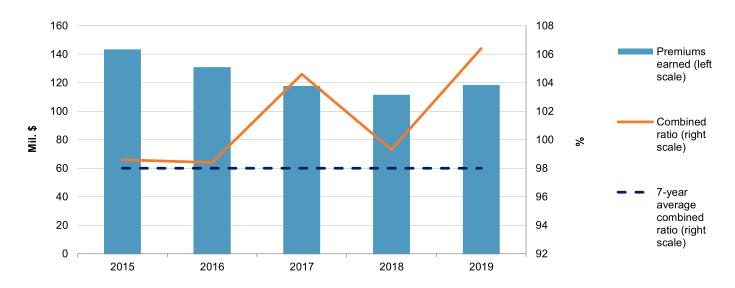
f--S&P Global Ratings forecast. e--S&P Global Ratings estimate.

Business Risk Profile: Satisfactory

TSC provides P&I and marine insurance to its members. In our view, the club benefits from its wide geographic footprint. However, we view less favorably the concentration of activities in the marine sector only. The club regularly posts more favorable operating performance than peers, despite representing a relatively small share (4%) of the market.

In our view, the club's robust operating performance is shown by its reported seven-year average combined ratio of 98%, which we consider is better than the P&I sector average (chart 1). Furthermore, TSC's underwriting performance has demonstrated the strength of its strong risk controls, which supports its overall competitiveness.

Chart 1 Sveriges Angfartygs Assurans Forening (The Swedish Club): Resilient Profitability Through The Cycle

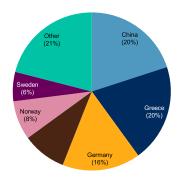


Source: S&P Global Ratings.

Copyright © 2021 by Standard & Poor's Financial Services LLC. All rights reserved.

We believe TSC's competitive position benefits from a geographically diverse client base in China (20%), Greece (20%), Germany (16%), Singapore (9%), Norway (8%), and Sweden (6%). Furthermore, the club also maintains a very close relationship with its members and, like other IGP&I insurers, has significantly higher retention rates than most nonlife insurers in Europe, the Middle East, and Africa, with about 98% of members renewing each year.

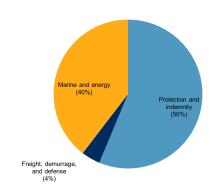
Chart 2 Sveriges Angfartygs Assurans Forening (The Swedish Club): Geographically Diverse



Source: S&P Global Ratings Copyright © 2021 by Standard & Poor's Financial Services LLC. All rights reserved

Chart 3

Sveriges Angfartygs Assurans Forening (The Swedish Club): Diversified Business Gross premium by line of business



Source: The Swedish Club Annual Report 2019 Copyright © 2021 by Standard & Poor's Financial Services LLC. All rights reserved

The club is one of the more diverse players in the IGP&I in that it offers hull and energy cover alongside P&I. For 2020, we expect an overall premium growth of 10%-12%, driven by strong growth in not only P&I but also the marine and energy segment. Nonetheless, like many of its IG peers, we view its product diversification as limited, given that its activities are in the marine sector only.

Financial Risk Profile: Strong

TSC's abundance of capital is a key strength to its ratings. We expect the club will maintain its excellent capital adequacy over the next two years, meaning that it is capable of withstanding extreme stress, including the adverse environment resulting from the pandemic. We expect the club will have a large enough buffer to absorb negative results that we estimate for 2021; and to reinforce its capital base in the subsequent years.

At half-year 2020, the club recorded a weaker combined ratio of 107%, followed by lower investment returns due to pandemic-led financial market volatility. For full-year 2020, we anticipate the combined ratio will further deteriorate to 115%, partly due to claims arising from the pool. Investment performance will also be affected, due to fair value losses on its investment portfolio. Overall, we expect TSC will record a loss of \$10 million-\$12 million in 2020, followed by some recovery thanks to hardening market conditions that will see price increases in 2021 and 2022, with combined ratios of 105% and 100%, respectively, and profit of about \$5 million-\$10 million.

As a member of the IGP&I, TSC's underwriting results are somewhat protected by the contribution to the IGP&I pool claims. The mechanism allows any club to share losses in case of large claims. However, this can also affect the results for other club's claims, as will be the case in 2020 for TSC. Over past year, TSC has significantly reduced its negative pool position, which will reduce its contribution to future losses and support technical results in the years to come.

TSC has the option to call on its members for more capital if needed. In addition, TSC's risk controls should maintain

its underwriting discipline and counterbalance its somewhat small absolute size in comparison with peers in the IGP&I.

The club has no debt outstanding and we do not expect it will issue any.

Other Key Credit Considerations

Governance

The Swedish Club benefits from good governance. Its strategy is realistic and consistent with its capabilities, taking into account marketplace conditions.

We view TSC's risk culture as a strength. The experienced management team articulates and maintains conservative risk tolerances. The club has an internal capital model, used daily, which greatly assists informed business and risk-related decisions.

Liquidity

TSC enjoys abundant sources of liquidity since its asset portfolio is predominantly marketable securities and cash or cash equivalent. It also benefits from recurrent premium income.

Related Criteria

- Criteria | Insurance | General: Insurers Rating Methodology, July 1, 2019
- General Criteria: Group Rating Methodology, July 1, 2019
- General Criteria: Principles Of Credit Ratings, Feb. 16, 2011
- · Criteria | Insurance | General: Refined Methodology And Assumptions For Analyzing Insurer Capital Adequacy Using The Risk-Based Insurance Capital Model, June 7, 2010

Related Research

- Difficult Decisions Lie Ahead For Protection And Indemnity Mutuals At The 2021 Renewal, Oct 21, 2020
- Comparative Statistics: Global Marine Protection And Indemnity Clubs, Sept. 8, 2020
- Insurance Industry And Country Risk Assessment: Global Marine Protection And Indemnity, Sept 4, 2020

Appendix

The Swedish ClubCredit Metrics History			
Ratio/Metric	2019	2018	2017
S&P Global Ratings capital adequacy	Excellent	Excellent	Excellent
Total free reserves (mil. \$)	222.1	203.5	211.8
Gross premiums written (mil. \$)	165.3	143.3	151.0
Net premiums written (mil. \$)	126.0	108.6	115.5

The Swedish ClubCredit Metrics History (cont.)						
Ratio/Metric	2019	2018	2017			
Net premiums earned (mil. \$)	118.2	111.2	117.5			
Reinsurance utilization (%)	23.8	24.2	23.5			
EBIT (mil. \$)	24.6	(9.6)	18.8			
Net income (attributable to all shareholders) (mil. \$)	18.5	(8.3)	19.9			
Return on free reserves (%)	8.7	(4.0)	9.8			
P/C: net combined ratio (%)	106.4	99.3	104.6			
P/C: net expense ratio (%)	20.7	21.5	21.1			
Net investment yield including investment gains/(losses) (%)	8.6	(1.5)	7.1			

Business And Financial Risk Matrix										
Business	Financial risk profile									
risk profile	Excellent	Very Strong	Strong	Satisfactory	Fair	Marginal	Weak	Vulnerable		
Excellent	aa+	aa	aa-	a+	a-	bbb	bb+	b+		
Very Strong	aa	aa/aa-	aa-/a+	a+/a	a-/bbb+	bbb/bbb-	bb+/bb	b+		
Strong	aa-/a+	a+/a	a/a-	a-/bbb+	bbb+/bbb	bbb-/bb+	bb/bb-	b+/b		
Satisfactory	a	a/a-	a-/bbb+	bbb+/bbb	bbb/bbb-	bb+/bb	bb-/b+	b/b-		
Fair	a-	a-/bbb+	bbb+/bbb	bbb/bbb-	bbb-/bb+	bb/bb-	b+/b	b-		
Weak	bbb+/bbb	bbb/bbb-	bbb-/bb+	bb+/bb	bb/bb-	bb-/b+	b/b-	b-		
Vulnerable	bbb-/bb+	bb+/bb	bb/bb-	bb-/b+	b+/b	b/b-	b-	b-		

Note: Where table indicates two possible outcomes, we determine the anchor as follows: For financial risk profiles that we assess as satisfactory or stronger, we consider the relative strength of both the business risk and financial risk profiles within the cell. This is based on a holistic assessment of the relative strengths of the rating factors of the business risk profile and financial risk profile. For financial risk profiles that we assess as fair or weaker, we typically place more weight on the relative strength of the rating factors of the financial risk profile.

Ratings Detail (As Of February 10, 2021)*

Operating Company Covered By This Report

Sveriges Angfartygs Assurans Forening (The Swedish Club)

Financial Strength Rating

A-/Stable/--Local Currency

Issuer Credit Rating

Local Currency A-/Stable/--

Domicile Sweden

^{*}Unless otherwise noted, all ratings in this report are global scale ratings. S&P Global Ratings' credit ratings on the global scale are comparable across countries. S&P Global Ratings' credit ratings on a national scale are relative to obligors or obligations within that specific country. Issue and debt ratings could include debt guaranteed by another entity, and rated debt that an entity guarantees.

Copyright © 2021 by Standard & Poor's Financial Services LLC. All rights reserved.

No content (including ratings, credit-related analyses and data, valuations, model, software or other application or output therefrom) or any part thereof (Content) may be modified, reverse engineered, reproduced or distributed in any form by any means, or stored in a database or retrieval system, without the prior written permission of Standard & Poor's Financial Services LLC or its affiliates (collectively, S&P). The Content shall not be used for any unlawful or unauthorized purposes. S&P and any third-party providers, as well as their directors, officers, shareholders, employees or agents (collectively S&P Parties) do not guarantee the accuracy, completeness, timeliness or availability of the Content. S&P Parties are not responsible for any errors or omissions (negligent or otherwise), regardless of the cause, for the results obtained from the use of the Content, or for the security or maintenance of any data input by the user. The Content is provided on an "as is" basis. S&P PARTIES DISCLAIM ANY AND ALL EXPRESS OR IMPLIED WARRANTIES, INCLUDING, BUT NOT LIMITED TO, ANY WARRANTIES OF MERCHANTABILITY OR FITNESS FOR A PARTICULAR PURPOSE OR USE, FREEDOM FROM BUGS, SOFTWARE ERRORS OR DEFECTS, THAT THE CONTENT'S FUNCTIONING WILL BE UNINTERRUPTED OR THAT THE CONTENT WILL OPERATE WITH ANY SOFTWARE OR HARDWARE CONFIGURATION. In no event shall S&P Parties be liable to any party for any direct, incidental, exemplary, compensatory, punitive, special or consequential damages, costs, expenses, legal fees, or losses (including, without limitation, lost income or lost profits and opportunity costs or losses caused by negligence) in connection with any use of the Content even if advised of the possibility of such damages.

Credit-related and other analyses, including ratings, and statements in the Content are statements of opinion as of the date they are expressed and not statements of fact. S&P's opinions, analyses and rating acknowledgment decisions (described below) are not recommendations to purchase, hold, or sell any securities or to make any investment decisions, and do not address the suitability of any security. S&P assumes no obligation to update the Content following publication in any form or format. The Content should not be relied on and is not a substitute for the skill, judgment and experience of the user, its management, employees, advisors and/or clients when making investment and other business decisions. S&P does not act as a fiduciary or an investment advisor except where registered as such. While S&P has obtained information from sources it believes to be reliable, S&P does not perform an audit and undertakes no duty of due diligence or independent verification of any information it receives. Ratingrelated publications may be published for a variety of reasons that are not necessarily dependent on action by rating committees, including, but not limited to, the publication of a periodic update on a credit rating and related analyses.

To the extent that regulatory authorities allow a rating agency to acknowledge in one jurisdiction a rating issued in another jurisdiction for certain regulatory purposes, S&P reserves the right to assign, withdraw or suspend such acknowledgment at any time and in its sole discretion. S&P Parties disclaim any duty whatsoever arising out of the assignment, withdrawal or suspension of an acknowledgment as well as any liability for any damage alleged to have been suffered on account thereof.

S&P keeps certain activities of its business units separate from each other in order to preserve the independence and objectivity of their respective activities. As a result, certain business units of S&P may have information that is not available to other S&P business units. S&P has established policies and procedures to maintain the confidentiality of certain non-public information received in connection with each analytical process.

S&P may receive compensation for its ratings and certain analyses, normally from issuers or underwriters of securities or from obligors. S&P reserves the right to disseminate its opinions and analyses. S&P's public ratings and analyses are made available on its Web sites, www.standardandpoors.com (free of charge), and www.ratingsdirect.com (subscription), and may be distributed through other means, including via S&P publications and third-party redistributors. Additional information about our ratings fees is available at www.standardandpoors.com/usratingsfees.

STANDARD & POOR'S, S&P and RATINGSDIRECT are registered trademarks of Standard & Poor's Financial Services LLC.